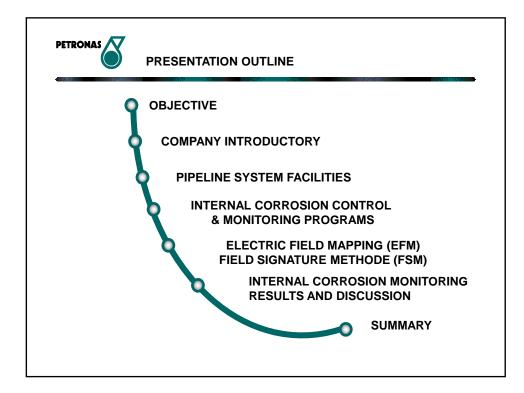




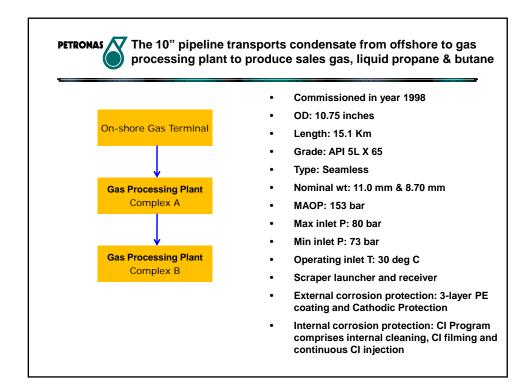
© 2009 PETROLIAM NASIONAL BERHAD (PETRONAS)

All rights reserved. No part of this document may be reproduced, stored in a retrieval system or transmitted in any form or by any means (electronic, mechanical, photocopying, recording or otherwise) without the permission of the copyright owner.









PETRONAS The	condensate is co	rrosive as it contains f	ree water & CO <sub>2</sub>	
	1997 - Addith (1997), aidd ar ad			
ype of Hydrocarbon	Composition in Feed Condensate	Contaminant	NPS10 Feed Condensate	
	(mol %)	Chloride	1.27 mg/L	
N2	0.01	Total Sulfur	49.06 mg/L	
CO2	10.45		Min : 0.02 ppm	
C1	6.27	Total Mercury	Max : 0.08 ppm	
C2	5.5		(from sludge at	
C3	7.88		receiver)	
iC4	3.78	pH (average)	4 to 7	
nC4	4.17			
iC5	4.31	Water in Fee	b	
nC5	1.51	Condensate	62.3 ppm	
C6+	56.12			
Total	100%			

