





Investment Opportunities 🔊 International Partnerships 🔊 Market Drivers

#### SHALE GAS – A TRUE ENERGY "GAME CHANGER"?

# THE SHALE GAS REVOLUTION: WHAT DOES IT REALLY MEAN FOR THE GLOBAL ENERGY INDUSTRY?

By:

Datuk (Dr) Abdul Rahim Hashim
President
International Gas Union (IGU),
Malaysian Gas Association (MGA)

3<sup>rd</sup> November 2010 Gaylord Texan Convention Center | Dallas-Fort Worth | TX | USA





#### **Outline**



- 1. Introduction Brief on IGU
- 2. Global Energy Scenario until 2030
- 3. The Shale Gas Revolution
- 4. Opportunities, Challenges & Implications
- 5. Closing Remarks



### IGU as THE spokesman for the gas industry

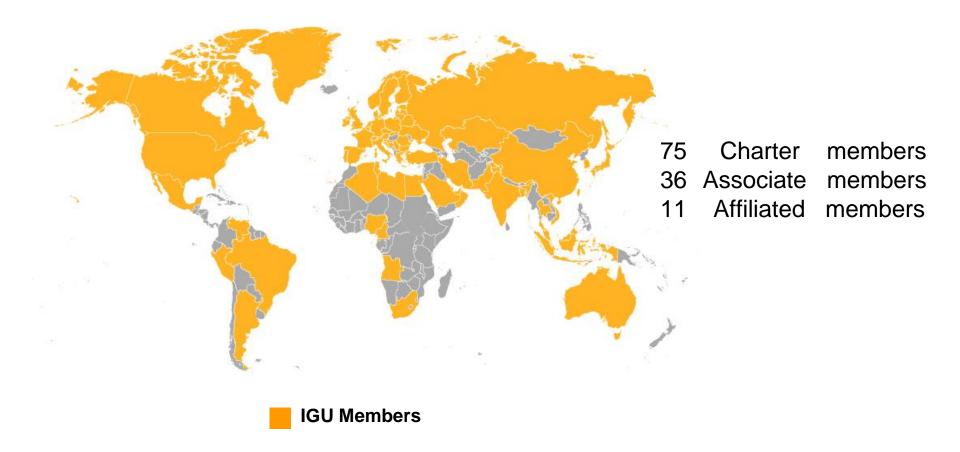


- Worldwide and non-profit organisation established in 1931
- Promotes technical and economic progress of the gas industry
- Emphasising sound environmental performance worldwide
- Increased focus on strategic and policy issues
- Cooperation with IEA, United Nations, World Bank, IEF and others



#### **IGU Members responsible for** 95% of Global Gas Sales





As of October 2010





# IGU Organisation Chart for the 2009 – 2012 Malaysian Triennium

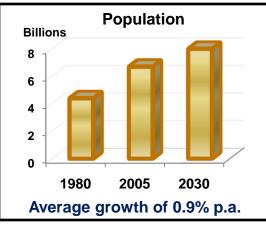


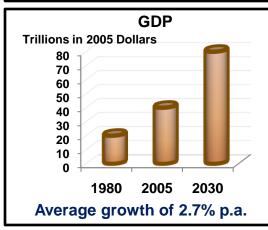


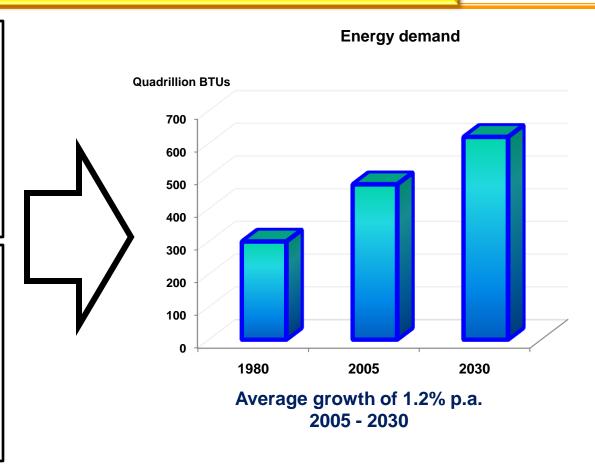


### Energy demand is expected to grow in the foreseeable future









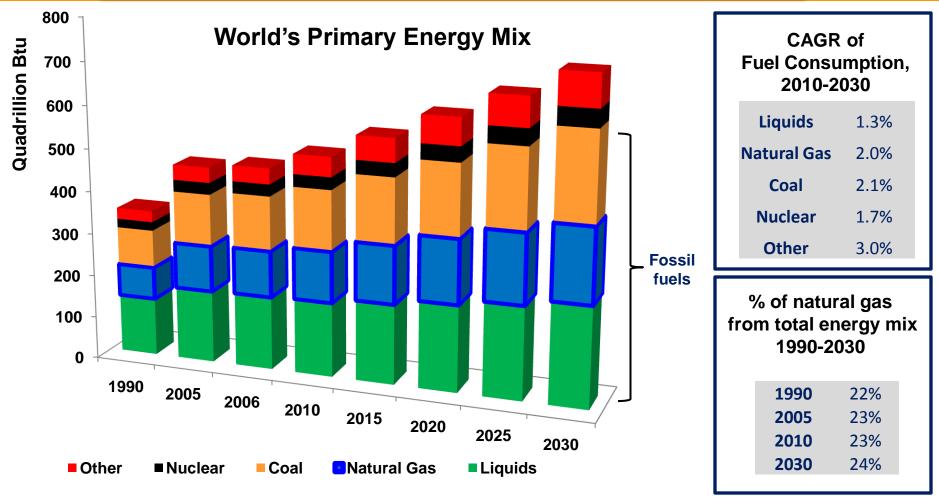
- World's population to increase from 6.7 billion today to 8.0 billion by 2030.
- GDP to expand from USD 20 Trillion in 1980 to USD 80 Trillion by 2030.
- The world will use 35% more energy by 2030 than in 2005 level!





#### Fossil fuels will still dominate the 2030 energy mix





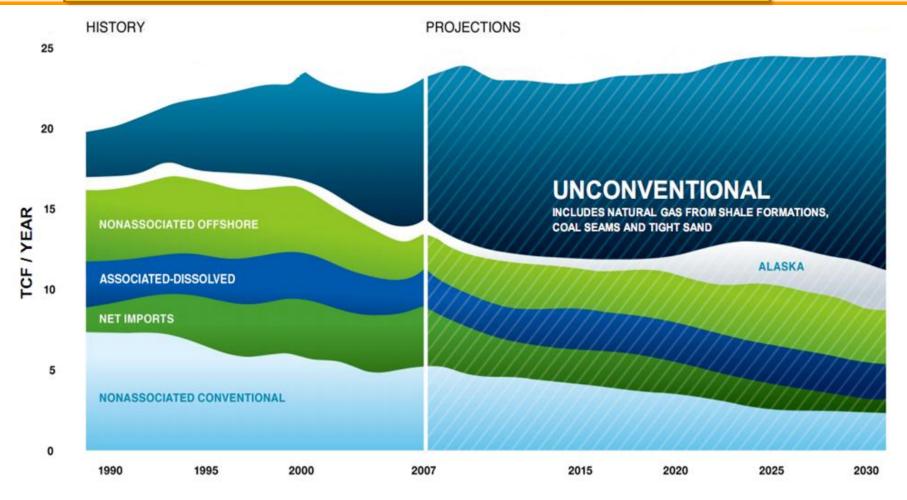
- Natural gas is the fastest growing energy source.
- By 2030, global natural gas demand will be 55% higher than it was in 2005!





#### The long-term growth of natural gas outlook





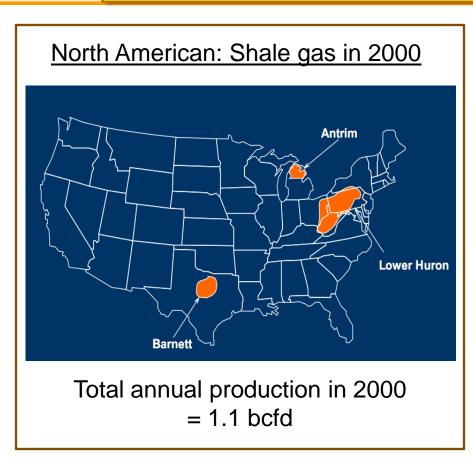
- The long-term global recoverable gas reserves will account for 850 Tcm.
- Unconventional gas will make up about 45% of the total.

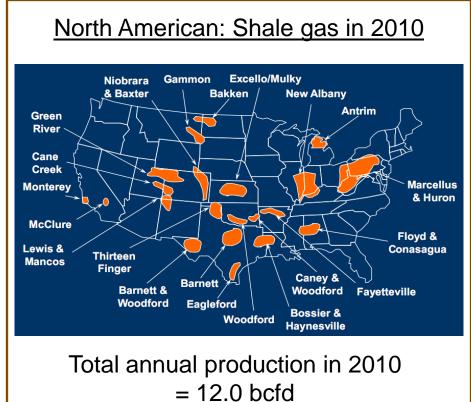




# The significant contribution by shale gas to the U.S. total natural gas production







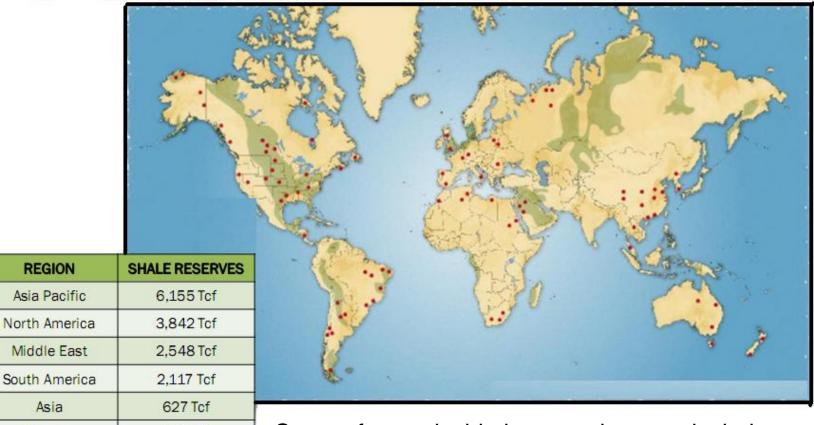
- The shale gas production has grown by ten-fold and will reach 12 bcfd this year, which equals to more than 20% of the U.S. natural gas production.
- Shale gas could make up more than 60% of the domestic market by 2030.





#### The outcome of shale gas on global markets if it is developed globally





Some of conceivable impacts that may include:-

- It will alter the energy mix globally.
- It will increase the role of gas as compared to other fuels.
- It will influence the geopolitics of energy security.



Asia

Europe

Africa

WORLDWIDE

549 Tcf

274 Tcf

16,112 Tcf



### To make it a success, collaboration among stakeholders is a must



Stakeholder	Interests	Contributions	
Government	Energy security Increased supply Reduced carbon	Stable funding Sound regulatory regime	
Operators	Investment opportunity Increased efficiency Reduced cost	Data Wells expertise Insights	
Buyers	Energy option Reasonable price Secured investment	Business trust	
Resource holders	Guaranteed returns	Approval Provide acreages	
University Research institution	R&D funding Solving problems	New ideas R&D expertise	

No individual stakeholder alone can make shale gas reach full potential!





# Will market dynamics still change if shale gas is only a U.S concern?





shale gas revolution

#### **Moving into "Oversupplied" situation**

- It allows larger LNG volume to be sold on the spot-market.
- It prolonged periods of depressed domestic natural gas prices.
- The U.S shale gas production influences the global gas markets with pricing projections to trend lower until 2013.

### Reducing over-reliance on gas-rich nations & prioritising energy security issues

- Many countries have peaked and matured gas fields/basins and rely on external sources (piped gas/LNG) for energy.
- The rise of indigenous shale gas production in gas-hungry countries may deter significant LNG import needs.





### Shale gas: economic development opportunity or environmental threat?



Compound	% of total	Purpose	Common application
1 Acids	0.123%	Help dissolve minerals	Swimming pool cleaner
2 Glutaraldehyde	0.001%	Eliminates bacteria in water Allows a delayed break down of	Disinfectant
3 Sodium Chloride	0.01%	the gel polymer chains	Table salt
4 Formamide	0.002%	Prevents corrosion	Pharmaceuticals
5 Borate salts	0.007%	Maintain fluid viscosity	Laundry detergent
6 Petroleum distillates	0.088%	Minimise friction	Laxatives, candy
7 Guar gum	0.056%	Thicken the water	Baked goods, tooth-paste
8 Citric acid	0.004%	Prevents precipitation	Food additive, lemon juice
9 Potassium chloride	0.06%	Creates a brine carrier fluid Maintain effectiveness of other	Table salt substitute Detergents, soap, water
10 Potassium carbonate	0.011%	components	softener, glass, ceramics Automotive antifreeze,
11 Ethylene glycol	0.043%	Prevents scale deposits in the pipe Increases the viscosity of the	household cleansers Glass cleaner, antiperspirant
12 Isopropanol	0.085%	fracture fluid	and hair color



- The industry has emphasized that fracking is a tested and proven technology.
- The primary environmental concern is the safety of groundwater supplies where hydraulic fracturing (fracking) is used.
- The secondary concerns are on the associated air pollution and the management of wastewater.





#### **IGU Message on Natural Gas**







#### The 25th World Gas Conference











"GAS: SUSTAINING FUTURE GLOBAL GROWTH"

**Kuala Lumpur Convention Centre 4 to 8 June, 2012** 

www.wgc2012.com/,www.igu.org/



### THANK YOU FOR YOUR KIND ATTENTION I

